



## **LEGACY Drawer System**

Specifications & Ordering Guide

Internal Glass Drawer W/High Glass Front, 172mm C Height Product Features

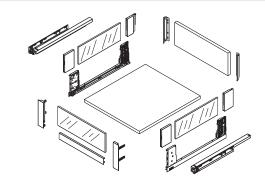


- Modern Straight Slim box drawer system
- Silent system guarantees quiet, smooth run
- High dynamic load capacity: 40/60kg (88/132lbs)
- Concealed slide with full extension
- Tool free assembly and removal of drawer
- 3D Adjustment

To make this unit, order Standard Drawer plus parts listed below

### Order Glass Drawer Kit Kit with 172mm C height sides plus these parts:

- One pair of internal front fixing brackets for use with short height internal drawer fronts and glass
- One short height colour-matched 1100mm length metal internal drawer front, which can be to cut to match your drawer width
- One tall height glass drawer front to match the width of your drawer



Internal Drawer Short Height Glass Fronts				Internal Drawer Short Height Glass Fronts		
	Length	Part#	Qty.	Finish	Part#	Qty.
	300mm	105-HG132-GL300	10	Matte Grey	105-HT13012-GM	60
	350mm	105-HG132-GL350	10	Silk White	105-HT13012-SW	60
	400mm	105-HG132-GL400	10			
	450mm	105-HG132-GL450	10			
	500mm	105-HG132-GL500	10			
	600mm	105-HG132-GL600	10		7	
	800mm	105-HG132-GL800	10	Finish	Part#	Qty.
	900mm	105-HG132-GL900	10	Matte Grey	105-HT10021-GM	60
	70011111	103-110132-01700	10	Silk White	105-HT10021-SW	60
	1000mm	105-HG132-GL1000	10			
	1200mm	105-HG132-GL1200	10			

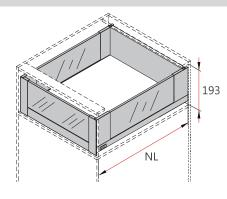




# **LEGACY Drawer System**

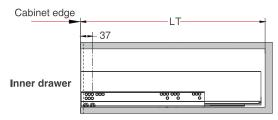
Specification & Ordering Guide

#### **Space Requirements**

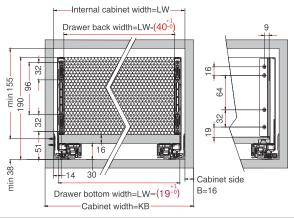


#### **Installation Dimensions**

NL=Nominal Slide Length LT=Internal Cabinet Depth LT=NL+3



#### **Installation Dimensions**



#### **Drilling Pattern**



#### **Drawer Front, Back and Bottom Dimension**

